

Fresh Produce Market Trends

10 May 2019

Prices expected to decrease over next 3 months

Volumes are up all around once again this week and prices have subsequently all declined except for onion prices which increased by 7% w/w. Tomato and Potato prices declined the most this week by -22% and -13% respectively. We expect prices to decline on all vegetable included in this report over the next 3 months, as volumes will remain at high levels for the coming weeks.

Contents

Vegetables 2 Cabbage market trends 2 Carrots market trends 2 Onions market trends 3 Potatoes market trends 3 Tomatoes market trends 4

Authorized Financial Services Provider Registered Credit Provider Reg No NCRCP7

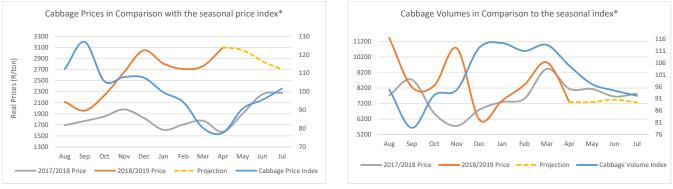
Cabbage Market Trends

Prices are expected to decline over the next 3 months as cabbage supply remains at high levels. The price for the week ending 10 May is at around R2.40/kg, less 3% from the previous week. Volumes are also up w/w (36%),m/m (15%) and y/y (6%) this week.

Local Market

| Cabbage | | | |
|--------------------|--------------|---------------|-------|
| | Volume (ton) | Price (R/ton) | |
| Week Ending 10 May | 2318 | R | 2,475 |
| w/w | 36% | | -3% |
| m/m | 15% | | -30% |
| y/y | 6% | | 23% |

Outlook



*Jan 2000 - March 2019

Carrots Market Trends

Carrot prices have decreased w/w by 10% as predicted and we believe that these prices will continue to decline over the next couple of weeks. Volumes are 59% higher than the previous week and we expect them to remain high ie increase in the next 3 months.

Local Market

| Carrots | | | |
|--------------------|--------------|---------------|-------|
| | Volume (ton) | Price (R/ton) | |
| Week Ending 10 May | 2791 | R | 4,468 |
| w/w | 59% | | -10% |
| m/m | 2% | | 12% |
| y/y | 14% | | 3% |

Outlook



Disclaimer: Although everything has been done to ensure the accuracy of the information. Absa Bank takes no responsibility for actions or losses that might occur due to the use of this information.

105

Onions Market Trends

Volumes are up w/w (33%) and m/m (15%). Prices are also up 7% w/w. The price is expected to decline slightly over the next 3 months.

Local Market

| Onions | | | |
|--------------------|--------------|---------------|-------|
| | Volume (ton) | Price (R/ton) | |
| Week Ending 10 May | 8143 | R | 4,627 |
| w/w | 33% | | 7% |
| m/m | 15% | | 7% |
| y/y | -1% | | 16% |

Outlook



*Jan 2000 - March 2019

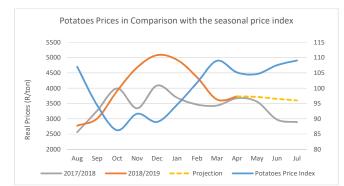
Potatoes Market Trends

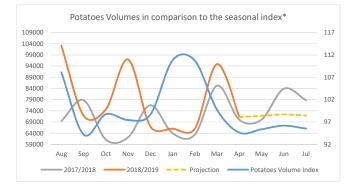
Potato prices have declined by 13% this week, trading at R4.10/kg. However they are up 17% m/m and 9% y/y. Prices are expected to continue to decrease over the next 3 mnths and volumes are expected to increase.

Local Market

| Potatoes | | | |
|--------------------|--------------|---------------|-------|
| | Volume (ton) | Price (R/ton) | |
| Week Ending 10 May | 20658 | R | 4,165 |
| w/w | 45% | | -13% |
| m/m | -0.4% | | 17% |
| y/y | 8% | | 9% |

Outlook





*Jan 2000 - March 2019

Disclaimer: Although everything has been done to ensure the accuracy of the information, Absa Bank takes no responsibility for actions or losses that might occur due to the use of this information.

115

110

105

100

95

90

85

80

Onions Volume Index

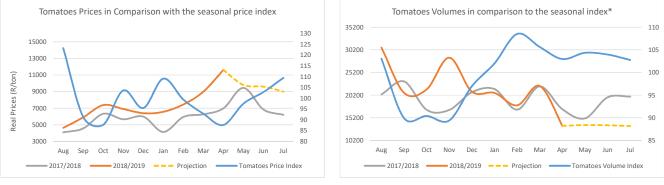
Tomatoes Market Trends

A kilogram of tomatoes will cost you R7.40 this week. Prices have declined 21.7% w/w and volumes have increased 38% w/w. We predict that prices will continue to decline over the next 3 months.

Local Market

| Tomatoes | | | |
|--------------------|--------------|---------------|--|
| | Volume (ton) | Price (R/ton) | |
| Week Ending 10 May | 4851 | R 7,362 | |
| w/w | 38% | -21.7% | |
| m/m | 26% | -32% | |
| у/у | 13% | -26% | |

Outlook



*Jan 2000 - March 2019

Disclaimer: Although everything has been done to ensure the accuracy of the information, Absa Bank takes no responsibility for actions or losses that might occur due to the use of this information.